### MULTIPHOTON POLYMERIZATION



#### **APPLICATIONS**

- Micro-optics
- Micro-mechanics
- Scaffolds
- Sensors
- Interconnects

#### **FEATURES**

- Sub-micrometer resolution additive manufacturing technique
- True 3D structures in micrometer scale
- Various polymers available
- Stitching error-free manufacturing

Multiphoton polymerization (MPP) is a technology that enables the production of arbitrary shape polymeric structures within sub-micrometer resolution. First, a photoresist sample is prepared by drop-casting polymer material mixed with a photoinitiator on the glass slide and then pre-baking. Afterward, the 3D microstructure is fabricated using a direct laser writing technique. Consequently, the polymer hardens in places of drop where it is affected by laser radiation due to a process called photopolymerization. Finally, the microstructure is immersed in an organic solvent to develop an unpolymerized photoresist.


MPP is often used in the manufacturing of microelectronic devices, as it allows for the creation of very small and detailed structures with high levels of precision. Additionally, because the light is highly focused, it can be used to create complex 3D shapes.

#### **SPECIFICATIONS**


Technology	Additive manufacturing
Materials	Hybrid organic inorganic polymer, hydrogels, epoxy-based photoresist, elastomers, proteins, glassomers (SZ2080, Ormocers, PEG-DA, SU-8, PDMS and others)
Minimum XY feature size	150 nm
Minimum surface roughness Ra	≤ 20 nm
Maximum fabrication speed	30 mm/s




# MULTIPHOTON POLYMERIZATION




3D structures on fiber tip




3D chain-mail structure




3D scaffold



3D gyroid structure




3D meso-spring




Microneedles


# MULTIPHOTON POLYMERIZATION




Mechanical bearing




3D pyramid structure




Photonic crystal



Prism for ellipsometry



Ceramic structures



Fresnel lens



#### **FEATURES**

- Combine additive and subtractive manufacturing in one system
- Wide tunability enables efficient fabrication of micro-nano structures using a wide range of materials
- Stitching-error-free manufacturing
- User friendly, wizard-guided software for model preparation and system operation
- Modular and customizable system
- Integratable into production lines

#### **TECHNICAL SPECIFICATIONS**

Technology		Selective Laser Etching	Multiphoton Polymerization	Hybrid
LASER SOURC	E			
	Wavelength	1030 ± 10 nm	780 ± 10 nm	1030 ± 10 nm and 515 ± 10 nm
Femtosecond laser	Repetition rate	Single-shot – 1 MHz	> 80 MHz	Single-shot – 1 MHz
	Pulse duration	250 fs (450 fs) – 10 ps (tunable)	< 150 fs	190 fs – 10 ps (tunable)
	Max. average power	5 W	> 250 mW	from 5 W to 20 W*
	Long-term power stability	< 0.5% RMS over 100 h	< 0.5% RMS over 24 h	< 0.5% RMS over 100 h

#### **POSITIONING**

	XYZ POSITIONING STAGES MOUNTED ON GRANITE BASE WITH BRIDGE		
Travel (XYZ)  Accuracy (XYZ)  Linear stages with synchronized Galvano scanners  Travel (XYZ)  Accuracy (XYZ)  Resolution (XYZ)  Maximum speed (XY)  GALVANO SCANN	Travel (XYZ)	160 mm × 160 mm × 60 mm *	
	Accuracy (XYZ)	± 300 nm	
	Resolution (XYZ)	1 nm	
		200 mm/s	
	IERS		
	Accuracy	50 µrad	
	Repeatability	0.4 µrad RMS	



Technology	Selective Laser Etching	Multiphoton Polymerization	Hybrid
OTHER PARAMETERS			
Monitoring on time	The fabrication process is monitored by an integrated machine vision system		
Stitching	Stitchless fabrication using Infinite Field of View (IFoV)		
Focusing optics	Objectives – from 0.25 to 0.45 NA *	Objectives – from 0.4 to 1.4 NA *	Objectives – from 0.25 to 1.4 NA *
Autofocus system	Automatic glass/polymer or glass/air interface optical detection		
Self-Align-System (SAS)	Automatic laser beam path alignment system		
Substrate	Universal vacuum sample holder with computer-controlled, position synchronized illumination for transparent samples		
Beam delivery & control	Motorized attenuator, polarization rotator, beam expander. Integrated power meter enables real-time power monitoring		
Software	Convenient control of all necessary process parameters and machine settings. The software handles standard formats of 3D designs created by popular CAD programs, like STL		
Laser safety		Ergonomic housing to ensure laser safety class 1 and environment stability conditions for laser microfabrication process	

<sup>\*</sup> Customizable.

#### PHYSICAL DIMENSIONS

Dimensions when all doors are closed (W × L × H)	1790 mm × 920 mm × 2270 mm
Dimensions when doors are opened (W $\times$ L $\times$ H)	2680 mm × 1900 mm × 2300 mm
Weight	870 kg

### **ENVIRONMENTAL & UTILITY REQUIREMENTS**

Operating temperature	20 °C ± 2 °C
Relative humidity	≤ 60%
Electrical requirements	110 V AC, 20 A – 230 V AC , 10 A
AC power (normal operation)	typical 2 kW

The conditions of the environment are preferred to be as stable as possible.

